

# Los Angeles Community College District



Chancellor's Monthly Report June 18, 2025

Dr. Alberto J. Román, DPA Chancellor Los Angeles Community College District



### **Chancellor's Report – June 2025**

- Enrollment
- Commencement
- Affinity Celebrations
- LGBTQ+ Pride Month
- Juneteenth Freedom day
- Pull Up Mental Health Concert



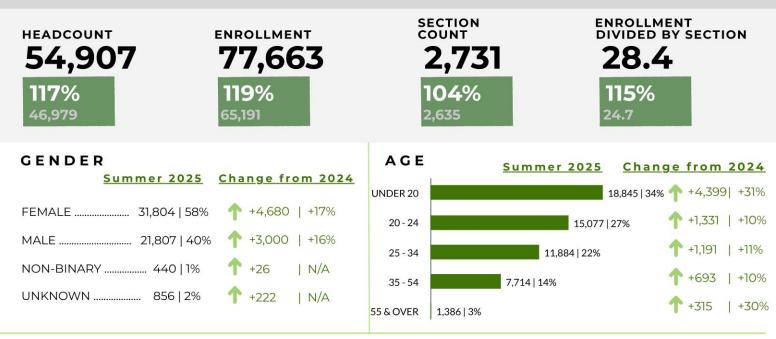
#### **Enrollment Update – Summer 2025**



#### LACCD Enrollment Update SUMMER 2025 TO SUMMER 2024 COMPARISONS

#### **DAY -7 - RELATIVE TO THE BEGINNING OF INSTRUCTION**

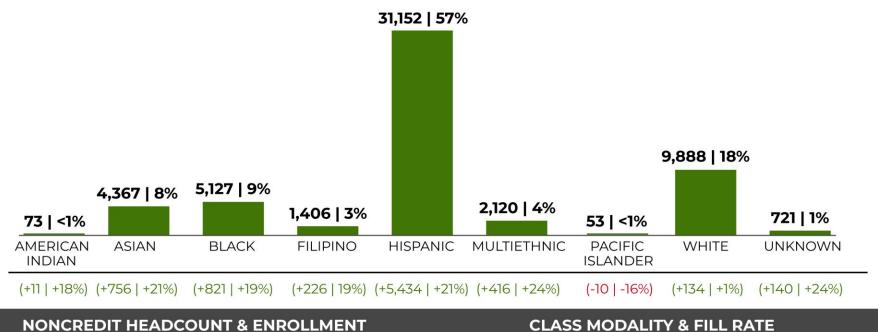
Relative Day Comparisons for Day -7, comparing Summer 2025 (Monday, June 9, 2025) to Summer 2024 (Monday, June 3, 2024). Data source: LACCD PS Student Information System.

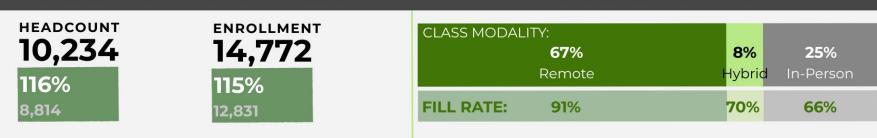




### Enrollment Update – Summer 2025

ETHNICITY





SOURCE: LACCD Office of Institutional Effectiveness

SANGE/

## Enrollment Update – Summer 2025

#### Summer 2025 Enrollment Update:

Comparing Summer 2025 to Summer 2024 (as day 7 of the semester)

#### **Districtwide**

- Student credit headcount is up by 17%
- Enrollment is up by 19%
- Class offerings increased slightly by 4%
- Enrollment per section has increased by 15%
  - 67% of classes are being taught remotely
  - 25% are in-person
  - 8% are hybrid
- Remote classes have the highest fill rate (91%) followed by hybrid (70%) and inperson classes (66%).



## **Celebrating Commencement 2025**





### **Celebrating Commencement 2025**





#### https://youtu.be/2FPOdY\_zWEc

### **Affinity Celebrations**





#### **LGBTQ+ Pride Month**



Pride Month is celebrated every June to honor the LGBTQ+ community and commemorate the Stonewall Uprising of June 1969 in New York City.

The protests, sparked by a police raid at the Stonewall Inn, became a turning point in the fight for LGBTQ+ rights in the United States.

The first Pride marches took place in 1970, marking the anniversary of Stonewall. Since then, Pride has grown into a global movement, celebrating visibility, equality, and love—while continuing to advocate for justice and inclusion.



#### **Juneteenth Freedom Day**





#### Pull Up Mental Health Concert





#### **Pull Up Mental Health Concert**

Annual event supporting 20,000 at-risk youth with resources and inspiration. Impact: 92% increase in mental health awareness, 65% reduction in recidivism rates among attendees.

# **Chancellor's Report – June 2025**



#### Thank you!