

# Los Angeles Community College District

Chancellor's Monthly Report May 3, 2023

Francisco C. Rodriguez, Ph.D. Chancellor, Los Angeles Community College District



## **Chancellor's Report**



- Asian American Pacific Islander Heritage Month celebrations at all the colleges
- Commencement and Cultural celebrations
- White House OSTP Director visits LAPC
- San Fernando Valley Food & Wine Festival at LAMC
- Enrollment Update

### **AAPI** celebrations at all the colleges



**Los Angeles Community College District** 

# Asian Pacific Islander Heritage month



















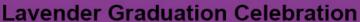


#### **Commencement and Cultural celebrations**









Thursday, May 25, 2023 at 4 pm - 6 pm Culinary Arts Event Space at Los Angeles Trade Tech College





ASIAN PACIFIC ISLANDER DESI AMERICAN
Graduation Celebration

Saturday, May 27, 2023 11am - 2pm Los Angeles City College





**Black Graduation Celebration** 

Thursday, June 1, 2023 2 pm - 4 pm First AME Church of Los Angeles







Mi Gente Graduation Celebration

Saturday, June 3, 2023 10 am - 1 pm Los Angeles Trade-Technical College





















#### White House OSTP Director visits LAPC









**Arati Prabhakar**, White House OSTP Director and Chief Science and Technology Advisor to President Biden met with students and faculty yesterday at Pierce to tour and learn more about their efforts to equitably strengthen our nation's biotechnology and biomanufacturing ecosystem, as well as their zero-emissions vehicle training program.

## San Fernando Valley Food & Wine Festival







Congratulations to President Ornelas and Mission College for the successful Food & Wine Festival - A Taste of L.A.'s Street Scene!

### **Spring Enrollment**





#### LACCD Enrollment Update

DAY 77 - RELATIVE TO THE BEGINNING OF INSTRUCTION

Relative Day Comparisons for Day 77, comparing Spring 2023 (Monday, April 24, 2023) to Spring 2022 (Monday, April 25, 2022). Data source: LACCD PS Student Information System.

**HEADCOUNT** 

100,796

107% 93,772

**ENROLLMENT** 

204,665

111% 185,052 **SECTION** COUNT

9,693

102% 9,495


**ENROLLMENT DIVIDED BY SECTION** 

108% 19.5

GENDER Spring 2023

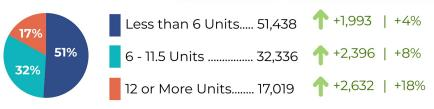
FEMALE ..... 56,412 MALE ...... 42,376 NON-BINARY ...... 733 UNKNOWN ...... 1,275

#### Change from 2022



#### UNIT LOAD

#### Spring 2023 Change from 2022



## **Spring Enrollment**



